# Is human activity affecting the atmosphere's ability to clean itself of pollutants?

## Maria Zamyatina<sup>1\*</sup>, C.E. Reeves<sup>1</sup>, M.J. Newland<sup>1</sup>, A.T. Archibald<sup>2</sup>, P.T. Griffiths<sup>2</sup>

<sup>1</sup>School of Environmental Sciences, University of East Anglia, UK <sup>2</sup>Department of Chemistry, University of Cambridge, UK

\*m.zamyatina@uea.ac.uk


## 1 Aim

Using long term trends of alkane and alkyl nitrate concentrations determine the impact of changing anthropogenic emissions on the ozone and hydroxyl radical budgets of the northern hemisphere troposphere since 1950.



University of East Anglia





UNIVERSITY OF CAMBRIDGE



### **3** Alkyl Nitrate Chemistry

Alkyl nitrates ( $RONO_2$ ) are formed from the oxidation of alkanes in the presence of  $NO_x$ :

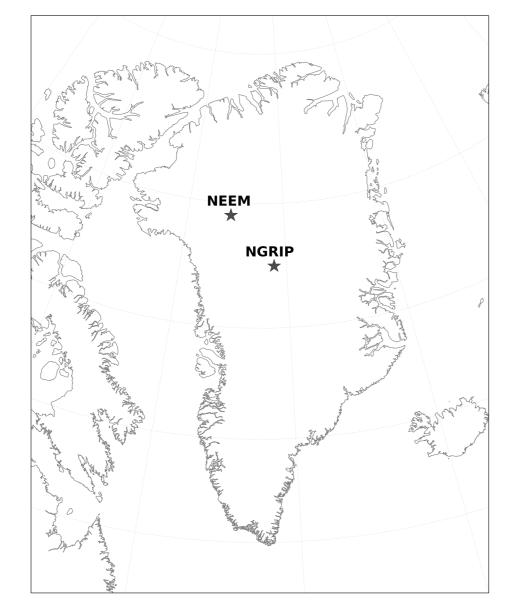
 $RH + OH \xrightarrow{O_2} RO_2$ (1)

#### **2** Motivation

The oxidizing capacity of the troposphere reflects the ability of the atmosphere to cleanse itself of anthropogenic and natural pollutants. It is primarily determined by the concentration of hydroxyl radicals (OH), production of which is controlled by a complex series of reactions involving ozone (O<sub>3</sub>), methane (CH<sub>4</sub>), carbon monoxide (CO), non-methane volatile organic compounds (NMVOCs) and nitrogen oxides (NO<sub>x</sub> = NO + NO<sub>2</sub>).

As emissions of  $CH_4$ , CO, NMVOCs and  $NO_x$  have changed substantially since pre-industrial times, the tropospheric budgets of OH and  $O_3$  will also have changed. However, there is **no consensus on the long-term trends in OH concentrations**, which leads to very large uncertainties in projected future changes and associated climate impacts.

- There are a few direct observational data sets of  $O_3$ ,  $CH_4$ , CO, NMVOCs and  $NO_x$ , some of them starting from the 1980s. But there are none for OH.
- To extend these time series backward in time, **firn air** samples collected in central Greenland were analysed for a **variety of alkanes** (RH) **and alkyl nitrates** (RONO<sub>2</sub>) [2] (Figure 1).
- Being formed during ozone production, RONO<sub>2</sub> can be utilised as a diagnostic of hydrocarbon-NO<sub>x</sub> chemistry (see Section 3).



	$RO_2 + NO \xrightarrow{1-\alpha_3} RO + NO_2$	(2a)
	$RO_2 + NO \xrightarrow{\alpha_3} RONO_2$	(2b)
	$RO_2 + HO_2 \rightarrow ROOH$	(3)
	$RONO_2 \xrightarrow{OH,hv} RCHO + NO_2$	(4)
1 1 1	<b></b>	

Alkyl nitrate chemical production is thus determined by:

• alkane concentration,

- *OH* concentration,
- the ratio  $\frac{[NO]}{[HO_2]}$ .

Alkyl nitrate chemical loss is determined by reaction with OH and photolysis.

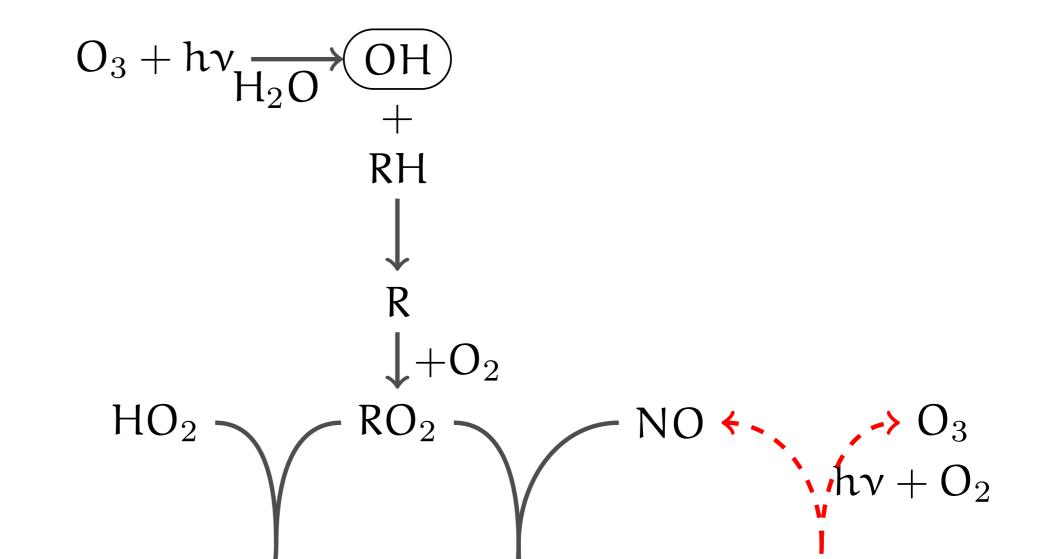
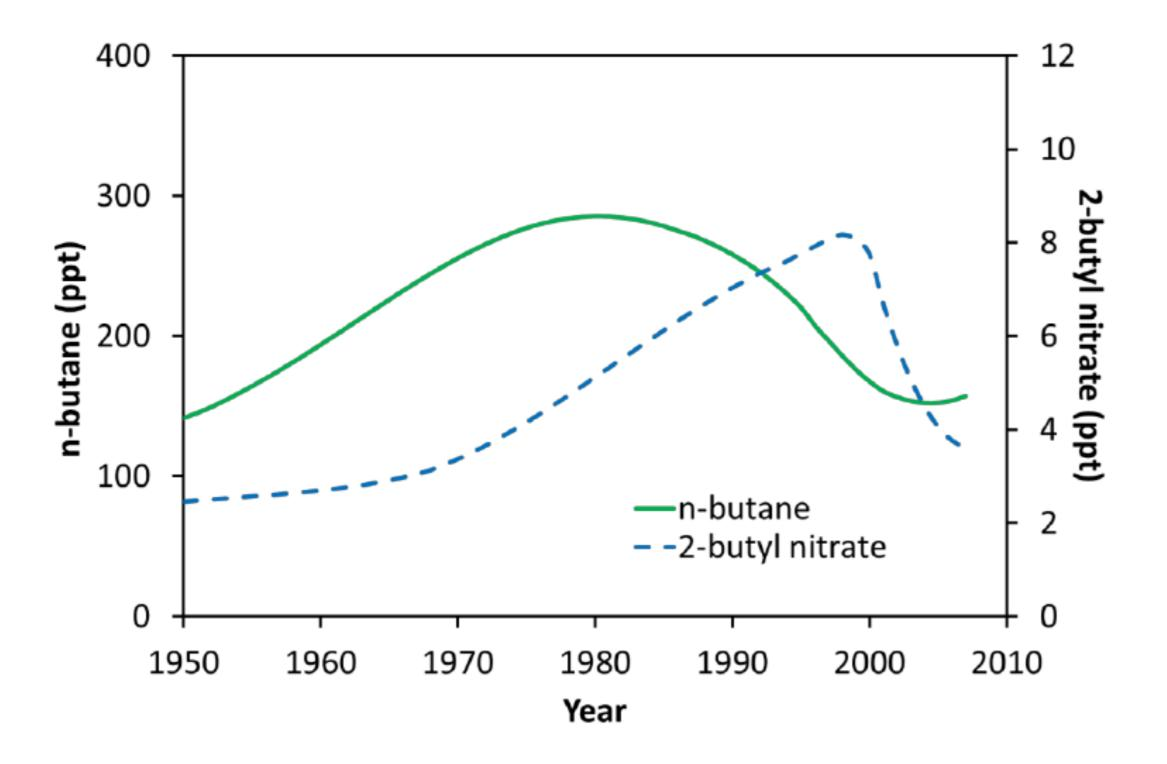


Figure 1: Location of firn air sampling sites in Greenland

- A firn model was used to derive atmospheric histories of six alkanes and six alkyl nitrates from measurements in firn air.
- The timing of the peak in atmospheric concentrations of alkyl nitrates and their parent alkanes is different (Figure 2).
- This could be interpreted as representing a change in the northern hemisphere  $NO_x$  or OH concentrations.



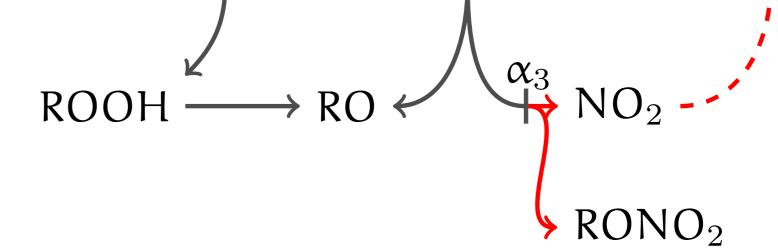


Figure 3: Chemistry related to alkanes and alkyl nitrates, and the link to OH and  $O_3$ 

## **4 OXBUDS project**

**OX**idant **BUD**get**S** of the Northern Hemisphere Troposphere Since 1950

Add  $C_2$ - $C_5$  alkyl nitrate chemistry into UM-UKCA

Consider impact of emission regions on Arctic composition (also using NAME particle dispersion model)

Explore present-day chemistry of the northern hemisphere troposphere

Constrain long-term trends of oxidants in northern hemisphere troposphere

Compare with ACCMIP results and prepare recommendations for the further development of chemistry-climate models

Figure 2: Comparison of the atmospheric histories of 2-butyl nitrate and its parent alkane, n-butane, at NEEM [1]

#### References

[1] Mike J Newland. Long term trends of halogenated trace gases, hydrocarbons, alkyl nitrates and of the oxidative capacity of the atmosphere. PhD thesis, University of East Anglia, 2013.
[2] David R Worton, William T Sturges, Claire E Reeves, Mike J Newland, Stuart A Penkett, Elliot Atlas, Verity R F Stroud, Kristen Johnson, Norbert Schmidbauer, Sverre Solberg, Jakob Schwander, and Jean-Marc Barnola. Evidence from firn air for recent decreases in non-methane hydrocarbons and a 20th century increase in nitrogen oxides in the northern hemisphere. Atmospheric Environment, 54:592–602, 2012.

#### Acknowledgements

The authors acknowledge the Natural Environment Research Council for funding the OXBUDS project and Lord Zuckerman for PhD research studentship.

Date: Jan 2016